

HOW IT WORKS

BULK SENDER is a FREE software designed to **send bulk WhatsApp messages** directly from PC in a simple and effective way.

Bulk Sender uses WhatsApp Web technology but adds useful features to do **WhatsApp Marketing** and send WhatsApp messages to multiple users at the same time. Here are the reasons why you should use Bulk Sender to contact all your friends / relatives or potential customers to do WhatsApp marketing at a professional level:

- 1. Create and send customized messages (with the name of the recipient or other "variables") directly from your PC
- 2. Import contacts either manually or from file (CSV or TXT)
- 3. Send WhatsApp messages to contacts even if they are not saved in your address book
- 4. Multi Account (Multi Channel) to automatically send messages from different WhatsApp accounts
- 5. Automatically create multiple variations of the message to send to all contacts and avoid spam or ban
- 6. Ability to see the **report** of the campaign (from LOG section)
- 7. Grab all member of a WhatsApp group to contact them via Bulk Sender.
- 8. Create and send WhatsApp messages with viral photos and video
- 9. Video Tutorial click here.
- 10. Bulk check of WhatsApp and non-WhatsApp phone numbers (numbers filter feature)

Download and install the FREE version of Bulk Sender from the following link: www.bulkwhatsapp.csism.in

NOTE:

This tool allows you to communicate with recipients that expect receive your messages (Eg. Clients, students, patients, etc.), and it's not a spam tool, so we are not responsible if you got banned

Immediately after installation you will see the following main screen:

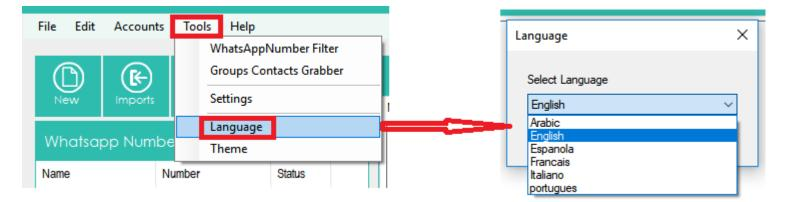


WHATSENDER 4.0 (Free Version)				_ D ×
File Edit Accounts Tools Help				
New Imports Exports Clear Delete	MESSAGE Message 1	Add Message Delete Message	Numbers Filter Group Gr	
Whatsapp Numbers (0)		^	Sending Log	B ŵ
Name Number Status				
		~		
	EMOJI B / S- Full Name	First Name Last Name Random Tag		
	Attach Files & Photos	Add files or photos Clear		
	File Name Type	Caption		
	Turbo Mode (No Files)	Send		
	Advanced Sending Settings		I	

Select the desired language (Arabic, English, Espanola, Francis, Portuguese, Italian) clicking on **TOOLS** menu and then **LANGUAGE**, as shown in the image below:

CSism Technologies 2 Email: <u>info@csismtechnologies.com</u> / <u>support@csismtechnologies.com</u> Voice: +918087564555| Web: <u>www.csismtechnologies.com</u>





GUIDE

- 1. How Bulk Sender works
- 2. Advanced Features
- 3. Tips Anti-Ban
- 4. Packages

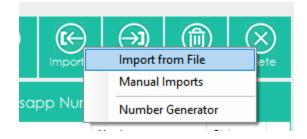
HOW TO SEND BULK WHATSAPP MESSAGES FROM PC

STEP 1. Import or add your contacts

Click on the upper left on **IMPORT** to import ALL your contacts (recipients of the message you want to send). You have two way to add your contacts (**import from file** or **manual import**)

CSism Technologies 3 Email: info@csismtechnologies.com / support@ csismtechnologies.com Voice: +918087564555| Web: www. csismtechnologies.com





If you click "Import from file" it will open a new window where you can select and import contacts from **CSV** or **TXT** file. In these files you can have a column with the phone number or two columns with name and number (e.g. Name, number). You can also have more columns with name, number and other variables.



mport from file			Contact File With Name and Variables				
mport number from	text or CSV files		NAME	NUMBER	VARIABLE_1	VARIABLE_2	
			JAMES SMITH	+155665555566	20OFF	Shoes	
elect file to import	Files Format	Samples	JOHN JOHNSON	+155928955587	15OFF	Accessories	
		- 44 - 14 - 14 - 14 - 14 - 14 - 14 - 14	ROBERT WILLIAMS	+155655583627	10OFF	Accessories	
Name	Numbers	Var1	MICHAEL BROWN	+155273338292	15OFF	Accessories	
Vallie	Numbers	Vari	WILLIAM JONES	+155109392921	15OFF	Shoes	
			DAVID GARCIA	+155336228819	20OFF	Accessories	
			RICHARD MILLER	+155664444511	20OFF	Shoes	
			JOHN JOHNSON;+1 ROBERT WILLIAMS MICHAEL BROWN;+ WILLIAM JONES;+ DAVID GARCIA;+1 RICHARD MILLER;	;+15565558362 155273338292; 155109392921; 55336228819;2	27;100FF;Acc 150FF;Acce 150FF;Shoe 200FF;Acces	cessories ssories s sories	
Insert country code t		Import	When the file contains 2 colur columns as a contact number number. Note that in addition to the nar VARIABLES!	if the file contains onl	y 1 column it will b	e considered as a con	

If you import contacts with name, numbers and variables you will be able to create custom messages with "parts of the message" taken automatically from the imported file.

If you want import a file with multiple variables, this is an **example** of the format of the txt or csv file to use:

 CSism Technologies
 5

 Email: info@csismtechnologies.com
 / support@csismtechnologies.com

 Voice: +918087564555
 Web: www.csismtechnologies.com



NAME; NUMBER; VARIABLE_1; VARIABLE_2 JAMES SMITH; +15566555566; 200FF; Shoes JOHN JOHNSON; +155928955587; 150FF; Accessories ROBERT WILLIAMS; +155655583627; 100FF; Accessories MICHAEL BROWN; +155273338292; 150FF; Accessories WILLIAM JONES; +155109392921; 150FF; Shoes DAVID GARCIA; +155336228819; 200FF; Accessories RICHARD MILLER; +155664444511; 200FF; Shoes

As you can see, all fields must be separated by ";"

If you click on **Manual Import** it will open a window where you can add manually your contacts and enter name and mobile number (or mobile numbers only).

CSism Technologies 6 Email: info@csismtechnologies.com / support@ csismtechnologies.com Voice: +918087564555| Web: www. csismtechnologies.com



Manual Import

Х

Enter mobile number , o Enter mobile numbers	e number per line	
John, +184902223932		^
Buy now the PRO ve	ion to copy and paste multiple numbers in BATCH mod	v e
	ion to copy and paste multiple numbers in BATCH mod ame comma then mobile (name,number)	<u>e</u>
Name	Numbers	

Name	Numbers
John	184902223932
	Total:1 Duplication:0
Remove duplication	Cancel Import

Once you add contacts click on IMPORT.

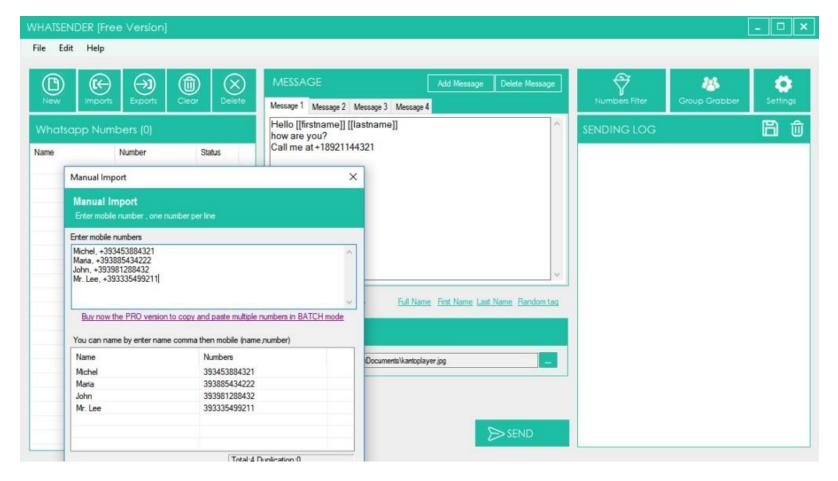
STEP 2. Create the Message to send

Now you can start typing the message to send to your contacts (from the central section of the program).

CSism Technologies

Email: <u>info@csismtechnologies.com</u> / <u>support@</u> <u>csismtechnologies.com</u> Voice: +918087564555| Web: <u>www.</u> <u>csismtechnologies.com</u>





You will be able to create also different "variants" of the message so that your contacts do not receive the same text (this avoids spam and avoids being banned on WhatsApp). Just click on "**Add Message**" button to create a new version for the message.

CSism Technologies Email: <u>info@csismtechnologies.com</u> / <u>support@csismtechnologies.com</u> Voice: +918087564555| Web: <u>www.csismtechnologies.com</u>



File Edit H	Help							
		Delete	MESSAGE Message 1 Message 2 Message	Add Message	Delete Message	Numbers Filter	Croup Grabber	Ç. Settings
Whatsopp	Numbers (101)		Message with same panir		~	SENDING LOG		Bô
	The second second second		Dif	erent way of		SENDING LOG		שייי
Name	Number	Ganada	in the second	and the second				
() N/A	+9613127664	Pending	mes	sage to avoid				
(S) N/A	+9613127665	Pending		banned				
(SN/A	+9613127666	Pending						
() N/A	+9613127667	Pending						
() N/A	+9613127668	Pending						
() N/A	+9613127669	Pending						
() N/A	+9613127670	Pending						
⊡ N/A	+9613127671	Pending						
() N/A	+9613127672	Pending			× .			
© N/A	+9613127673	Pending	EMOJI B I S-	Full Name First Name Last 1	Name Random tag			
(N/A	+9613127674	Pending		Tourname Tha name Last	Hanne Transport tag			
() N/A	+9613127675	Pending	15%A					
() N/A	+9613127676	Pending	Files					
() N/A	+9613127677	Pending						
() N/A	+9613127678	Pending	Select file:					
() N/A	+9613127679	Pending						
() N/A	+9613127680	Pending						
(SN/A	+9613127681	Pending						
(SN/A	+9613127682	Pending						
() N/A	+9613127683	Pending	Advanced sending Settings	8	SEND			
A			·					

Over the message window there is a link to add **Emoji** and there are links to automatically add the name and other "*variables*" on the message.



File Edit Help	p			
New Impo		Delete	MESSAGE Add Message Delete Message Numbers Filter Group	B Grabber Settings
Whatsapp N	umbers (1)		[[fullname]] SENDING LOG	B 0
Name	Number +13332554565	Status Pending	[[lastname]] [[randomtag]] Custom Messages contains contact name	
			EMOJI B I & Full Name First Name Last Name Random tag	
			Select file:	
			Advanced sending Settings	

There is also a "**Spin Tax**" link: it will allow you to set an array of words with the same meaning or synonyms (e.g. Hello, Hi, Hey) and when you send the message, the program randomly will use them. In this way you automatically will send different messages and you will reduce the risk of "ban".

CSism Technologies 10 Email: <u>info@csismtechnologies.com</u> / <u>support@csismtechnologies.com</u> Voice: +918087564555| Web: <u>www.csismtechnologies.com</u>



MESSAGE <u>Emoji</u> B	2 S. Add Messag	e Delete Message	Ŷ	- 25		\$
Message 1			Numbers Filter	Group Grabber	Accounts	Setti
{{Buongiorno Salve Ciao}}		^	Sending Log			B
2	SpinTax Generator					x
	Text1	Text2	Text3	Text4		_
	Text5	Text6	Text7	Text8		
	Text9	Text10	Text11	Text12		
Spintax Variables Fu	Text13	Text14	Text15	Text16		
Attach Files & Photos						
File Name Type	Generated Spintax					
		Close	Сору	Add	to Message	
Turbo Mode (No Files)		random word from an Llo or Hi or Hey. y				

You can also **select a file** to attach (photo, images, documents or video file) and send with the message.

CSism Technologies 11

Email: info@csismtechnologies.com / support@ csismtechnologies.com Voice: +918087564555| Web: www. csismtechnologies.com



Files	
Select file:	

STEP 3. Send the message

When all contacts are loaded and the message is ready, just click on **SEND** button below.

 CSism Technologies
 12

 Email: info@csismtechnologies.com / support@ csismtechnologies.com
 12

 Voice: +918087564555| Web: www. csismtechnologies.com
 12



2:169328:1114/215654.206:	ERROR:shader_disk_cach ERROR:shader_disk_cach	← → C ■ http:	://web.whatsapp.com			Ŕ
				<u> ×</u>		
MESSAGE	Add Message Delete Mess	sage 🔗	Croup Grabber	Ç Settings		
Message 1 Message 2 Message 3 Me Hello [[firstname]] [[lastname]] how are you?	rssage 4			B ŵ		
Call me at +18921144321						
				omp	outer:	机运动
					2	
EMOJI B / & R	JI Name Fint Name Last Name Bando			eziona		\mathbb{Q}^{-1}
Files	a hang trachang tak hang bando			no per	<u>2</u>	
	antoplayer.jpg					282.370
Select file: C:\Users\Vin\Documents\k						

After clicking on SEND button, it will open this window:

CSism Technologies Email: <u>info@csismtechnologies.com</u> / <u>support@</u> <u>csismtechnologies.com</u> Voice: +918087564555| Web: <u>www.</u> <u>csismtechnologies.com</u>



Account Switcher	\times						
What do you want to do?							
Send from new fresh session (Require Login)							
 Send from saved accounts (do not require login) 							
Mio							
O Rotate between accounts							
Mio mio2							
Switch account after 20							
Switch account after 20 🚖 messages							
Cancel OK							

You can send from new fresh session (after login) or send from a saved WhatsApp account (do not require login). You can also send messages from **multiple WhatsApp account** in "*rotation*" (e.g. 20 messages per account). To add all your WhatsApp account, you just need to click on **ACCOUNTS** on the top menu bar (this feature is available in PRO version only!)

CSism Technologies 14 Email: <u>info@csismtechnologies.com</u> / <u>support@csismtechnologies.com</u> Voice: +918087564555| Web: <u>www.csismtechnologies.com</u>



Accounts Tools Help		Message EMOJI Accounts	B 2 S- Add Message Delete Mess	sage X Nu
op Numbers (0)		Accounts		Sei
Number +393449543231231	Status Var1 Pending	Mio C: mio2 C: Account Name	ath :\Users\Vin\AppData\Local\Bulk WhatsappSe :\Users\Vin\AppData\Local\Bulk WhatsappSe X AlphaNumeric no speecial Daces) OK Annulla	
		Add Delete Note that: using accounts is o so if you find it complicated an	Account Clos optional , just to facilitate things instead to login evry and hard to deal with it just forget it	

If you choose to send from "new fresh session", Bulk Sender automatically will open web.whatsapp.com on Google Chrome and you

CSism Technologies Email: info@csismtechnologies.com / support@ csismtechnologies.com Voice: +918087564555| Web: www. csismtechnologies.com



will see a **QR code**. Scan this QR code with the scanner within WhatsApp. To do so, open WhatsApp on your phone and:

- > On Android: in the Chats screen > Menu > WhatsApp Web.
- > On iPhone: go to **Settings** > **WhatsApp Web**.
- > On Windows Phone: go to Menu > WhatsApp Web



So, scan the QR Code on your computer screen from your phone. Soon after, the WhatsApp message will be sent to all recipients!

Other Features/Settings

Bulk Sender has a very simple and intuitive user interface where all the tools are at your fingertips:



In addition to the basic functions already analyzed such as importing contacts and creating a personalized message, there are other

CSism Technologies Email: <u>info@csismtechnologies.com</u> / <u>support@csismtechnologies.com</u> Voice: +918087564555| Web: <u>www.csismtechnolog</u>ies.com



interesting advanced features and settings in the program.

GENERATE NUMBERS: If you click on **Imports -> Generate Numbers** you will be able to create mobile numbers to try to reach. You will have to set a "*start number*" and a "*count*": the program will generate all numbers as you can see from image below.

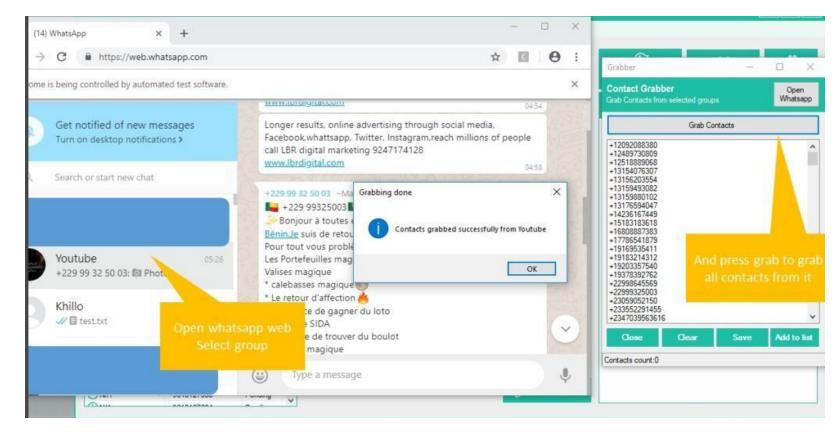
CSism Technologies 18 Email: <u>info@csismtechnologies.com</u> / <u>support@csismtechnologies.com</u> Voice: +918087564555| Web: <u>www.csismtechnologies.com</u>



\sim	\sim	Delete	MESSAGE Message 1	Add Message Delete Message	Numbers Filter	Croup Grabber	Settings
Whatsapp	Numbers (101)			~	SENDING LOG		Bŵ
Name	Number	Status		Generate Number X			
⊕ N/A	+9613127664	Pending		Generate Numbers			
N/A	+9613127665	Pending		Auto generate mobile numbers			
🕒 N/A	+9613127666	Pending					
D N/A	+9613127667	Pending		Start Number			
D N/A	+9613127668	Pending		+9613127664			
S N/A	+9613127669	Pending		Start number must be in an internation format			
🕒 N/A	+961						
N/A	*961 Gene	rate numb	ers	Count			
5 N/A	+961		_	Count of generated numbers			
IN/A	+961312/6/3	Pending	EMOJI B	Count of generated numbers Bandom tag			
🕒 N/A	+9613127674	Pending	-				
- N/A	+9613127675	Pending	(million	Cancel OK			
🕒 N/A	+9613127676	Pending	Files				
🕒 N/A	+9613127677	Pending	Colorad Flor				
🕒 N/A	+9613127678	Pending	Select file:				
N/A	+9613127679	Pending					
DN/A	+9613127680	Pending					
N/A	+9613127681	Pending					
🕒 N/A	+9613127682	Pending					
🕒 N/A	+9613127683	Pending	Advanced sending	Settinas SEND			
<u></u>							

CONTACT GRABBER: this feature will allow you to grab all contacts from a selected WhatsApp group. Just Open WhatsApp, scan the QR code from your phone, select the group and Bulk Sender will extract all contacts. All contacts will be listed on the "contact grabber" window as you can see from image below.





SETTINGS: If you click on "Advanced sending Settings" on "Settings" button it will open a window where you will find advanced send option that initiate dialog after "x" number of messages to **avoid blocking**. You just have to set your familiar WhatsApp accounts and some message dictionary (random message that will be sent to your familiar accounts).



New Imports	FrmAdvanced		×	Croup Grabber	Settings
	Familiars Whatsapp Accounts +9613127664 +9613127664 +9613127664	Messages Dictionary (Radom selected and sent to familiar accounts) Hello dear how are you Hello friend i m fine Are you ok	Connection speed		
Whatsapp Numbe			Normal		Bû
lame Nu	+301312/004	Thanks for asking	Number of the		
9N/A +9		Please Reply to message	Delay between messages		
N/A +9			Wait: 2 Seconds		
N/A +9			Activate dialog with familiar accounts		
N/A +9					
N/A +9					
N/A +9			Wait: 1 Seconds between messages		
N/A +9			Count: 5		
N/A +9			Activate Sleep between sending		
9 N/A +9			After 6 @ Messages		
N/A +9			After Ib (g) Messages		
N/A +9					
N/A +9		Advanced s	end option that		
9N/A +9					
9 N/A +9					
9 N/A +9	-	messages to	avoid blocking		
9N/A +9	Add Delete	Add Delete	Close		
9N/A +9					
N/A +9	613127681 Pending				
N/A +9	613127682 Pending				
N/A +9	613127683 Pending	Advanced sending Settings	>>>>END		

NUMBERS FILTER: this feature will allow you to know, given a list of phone numbers, those that are associated with a Whatsapp account and those that are **not Whatsapp**. Once the function is open, you must load all phone numbers (or use the number generation function) and then click on **START FILTERING**



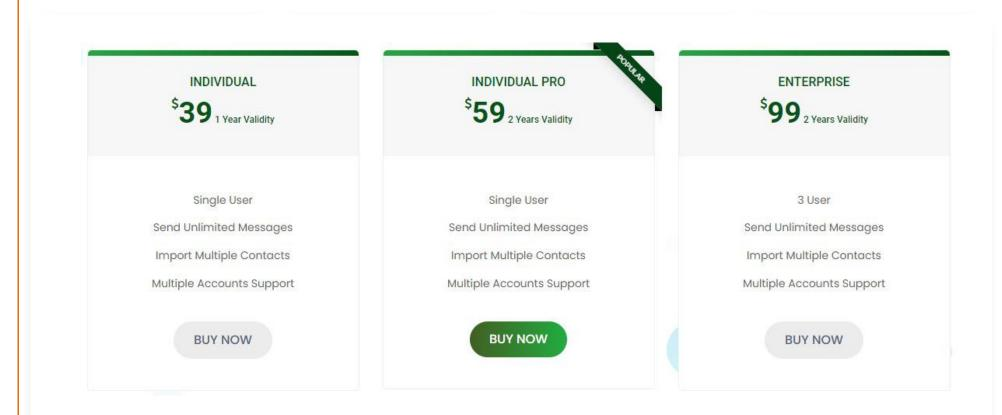
InatsApp Fill ter WhatsApp N						
All Numbers			Whatsapp		NonWhatsapp	
+9613127664 +9613127665 +9613127666 +9613127667 +9613127669 +9613127670 +9613127670 +9613127672 +9613127672 +9613127675 +9613127675 +9613127677 +9613127679 +9613127679 +9613127679 +9613127680 +9613127681		From File Manual Number Generator	+9613127664 +9613127665 +9613127667 +9613127668 +9613127669 +9613127670		+9613127666	
+9613127682 +9613127683	~	Add to Sender			Da	
Count:101			Count:6		Count:1	
Clear	Save		Clear	Save	Clear	Save

The software will check all numbers to know that are "WhatsApp" and "No WhatsApp" accounts.

CSism Technologies 22 Email: <u>info@csismtechnologies.com</u> / <u>support@csismtechnologies.com</u> Voice: +918087564555| Web: <u>www.csismtechnologies.com</u>



#4. Packages



CSism Technologies Email: <u>info@csismtechnologies.com</u> / <u>support@</u> <u>csismtechnologies.com</u> Voice: +918087564555| Web: <u>www.</u> <u>csismtechnologies.com</u>



#5. Other Tips

If you are using Bulk Sender to send a lot of messages and you want to protect your WhatsApp account, we give the following advices:

- 1. If possible, do not use your personal account
- 2. Just try to use your new account for few days sending and receiving and after sending bulk from it.
- 3. Send account number (that you want use it to send bulk) as vCard from your personal account with friends and family ask them to save it and to message you on it
- 4. When you start send bulk from new account start with small bulks
- 5. Try to write message in a way that recipient do not report it as spam (this is the most critical issue with new accounts)
- 6. Try to use **Multi-Message** option on the application, which allow you to write same message in different way.
- 7. Use **Spin Tax** feature to set an array of words with the same meaning (the program randomly will use them)
- 8. Use **anti block module** application in **Settings** (add your numbers and your friends' number that you usually chat with them and set initiate dialog with them after x number of messages)
- 9. Give your account more credibility by joining groups
- 10. From Settings, in Bulk Sender, set a small delay between messages.



#6. HOW TO REDUCE BAN RISK BY WHATSAPP?

If you are using Bulk Sender to send a lot of messages and you want to protect your WhatsApp account, we give the following advices:

To avoid the blocking of numbers

- Send to known contacts only. Don't use for spamming.
- Don't send from your personal number.
- Don't send to more than 50 people in one shot.
- Don't send more than 500 people in a single day
- We are not responsible for any account block.